

### NAV205\_Overview of the Cardinal Homepage (HCM)

### **Cardinal Homepage Overview**

This Job Aid provides an overview of the **Cardinal Homepage** and an overview of the **NavBar**. The purpose of this Job Aid is to help familiarize with the features available in order to assist the user with the completion of their day-to-day tasks in Cardinal.

**Navigation Note**: Please note that there may be a **Notify** button at the bottom of various pages utilized while completing the processes within this Job Aid. This "Notify" functionality is not currently turned on to send email notifications to specific users within Cardinal.

### **Table of Contents**

Revision History	2
Overview of the Cardinal Homepage	3
Overview of the NavBar: Menu	۶

Rev 3/1/2025 Page 1 of 14



# NAV205\_Overview of the Cardinal Homepage (HCM)

### **Revision History**

Revision Date	Summary of Changes
3/1/2025	Updated the screenshots of the Search pages (Section 2; after Step 5). Added reference information to the Overview of the Cardinal HCM Search Pages Job Aid.

Rev 3/1/2025 Page 2 of 14



# Cardinal | Cardinal HCM Navigation Job Aid

### NAV205\_Overview of the Cardinal Homepage (HCM)

### **Overview of the Cardinal Homepage**

Step	Action
1.	Log into Cardinal (my.cardinal.virginia.gov).
i	For more information about accessing Cardinal for the first time, see the <u>Cardinal New User Support Guide</u> . This guide is located on the <u>Cardinal website</u> in <b>User Support Guides</b> under <b>User Support</b> .

The Cardinal Home page displays.



2. Enter the Employee Username and Password in the Cardinal Username and Password field.



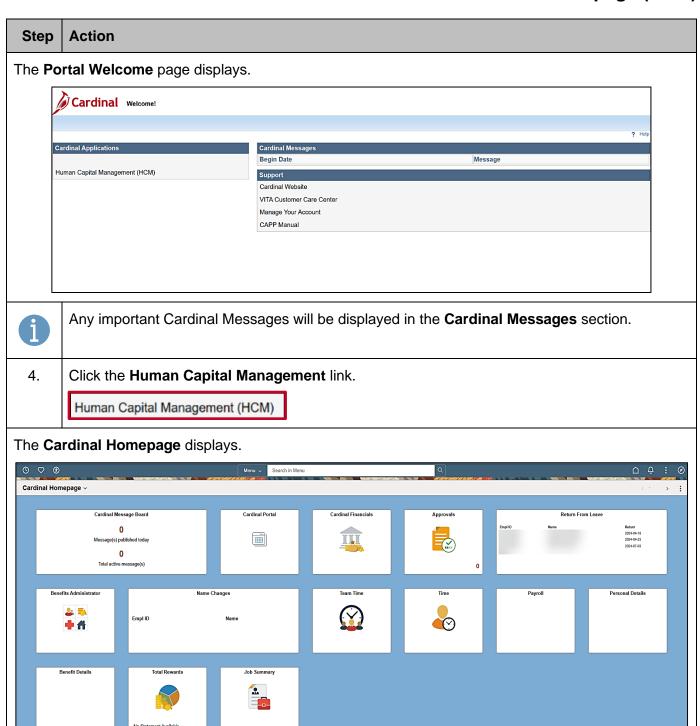
3. Click the **Sign In** button.



Rev 3/1/2025 Page 3 of 14



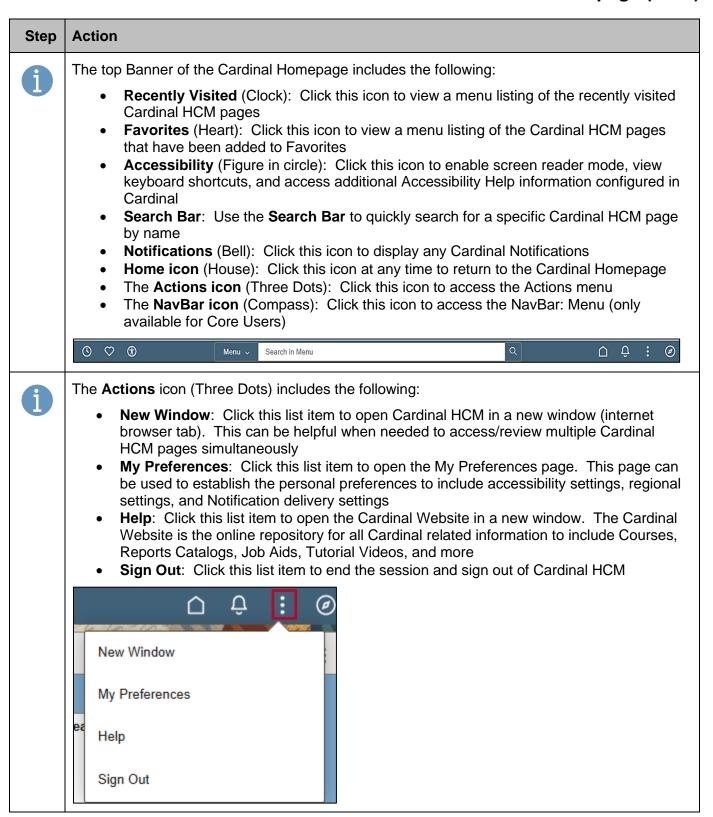
### NAV205\_Overview of the Cardinal Homepage (HCM)



Rev 3/1/2025 Page 4 of 14



### NAV205\_Overview of the Cardinal Homepage (HCM)



Rev 3/1/2025 Page 5 of 14



Menu

# **Cardinal HCM Navigation Job Aid**

### NAV205\_Overview of the Cardinal Homepage (HCM)

# The NavBar includes the following: Recently Visited (Clock) tile: Click this tile to view a menu listing of the recently visited Cardinal HCM pages Favorites (Heart) tile: Click this tile to view a menu listing of the Cardinal HCM pages that have been added to the user's Favorites Menu (Paper) tile: Click this tile to view the NavBar: Menu. This is where the user will navigate to and access many of the Cardinal HCM pages based on the assigned Roles and security privileges. Refer to the Overview of the NavBar: Menu section of this Job Aid for more information NavBar Recently Visited Recently Visited Favorites

Rev 3/1/2025 Page 6 of 14



:

### NAV205\_Overview of the Cardinal Homepage (HCM)

### Step | Action



The second Banner of the **Cardinal Homepage** includes the following:

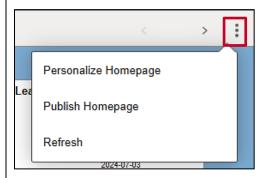
- Homepage dropdown button: The Cardinal Homepage displays by default upon login for all Cardinal HCM Core users. This dropdown button can be used to access the Employee Self-Service (ESS) Homepage for those core users that also have access to ESS
- The Navigation arrows to the far right (< and >) can also be used to toggle between the Cardinal Homepage and the Employee Self-Service (ESS) Homepage

Cardinal Homepage V

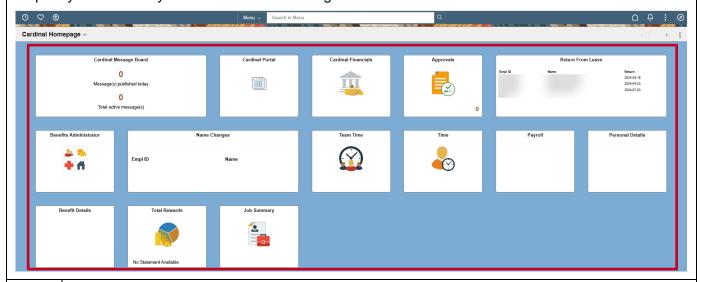
- The second Banner includes **Actions** (Three Dots) includes the following:
  - Publish Homepage: This feature is not utilized in Cardinal HCM

**Personalize Homepage**: This feature is not utilized in Cardinal HCM

Refresh: Click this list item to refresh the current page



The center region of the **Cardinal Homepage** includes the Navigation Tiles. Navigation Tiles are used to quickly access many of the Cardinal HCM Pages.





Individual Tile availability and placement is dependent upon individual user and security settings.

Rev 3/1/2025 Page 7 of 14

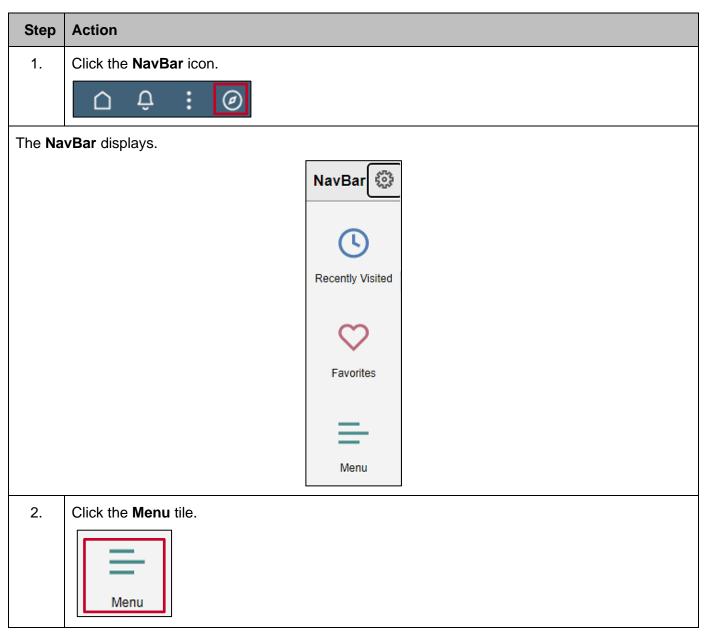


# Cardinal Cardinal HCM Navigation Job Aid

### NAV205\_Overview of the Cardinal Homepage (HCM)

### Overview of the NavBar: Menu

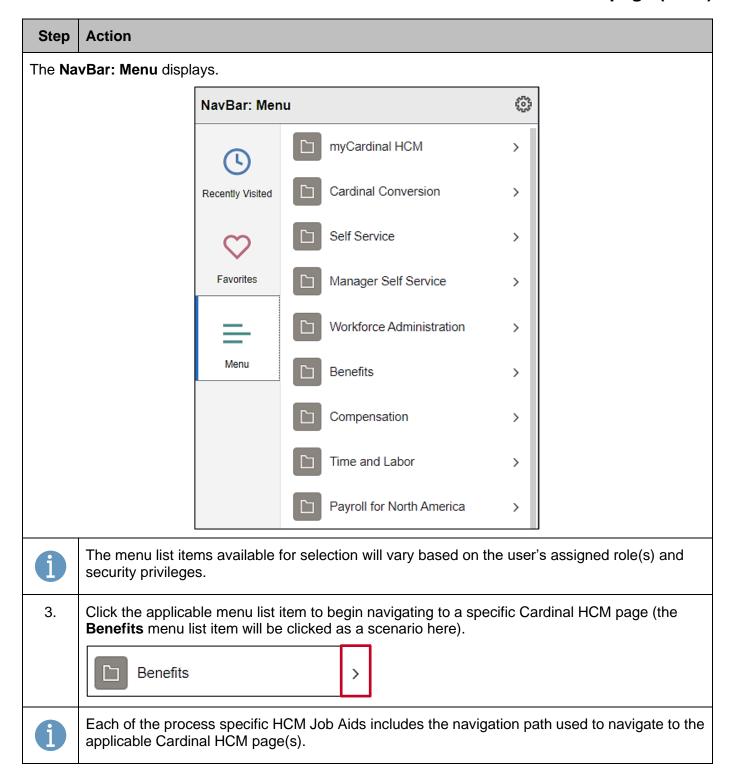
This section provides an overview of the **NavBar: Menu**. It will contain some step-by-step instructions for navigating to a specific Cardinal HCM page in order to highlight the features available within the **NavBar: Menu**.



Rev 3/1/2025 Page 8 of 14



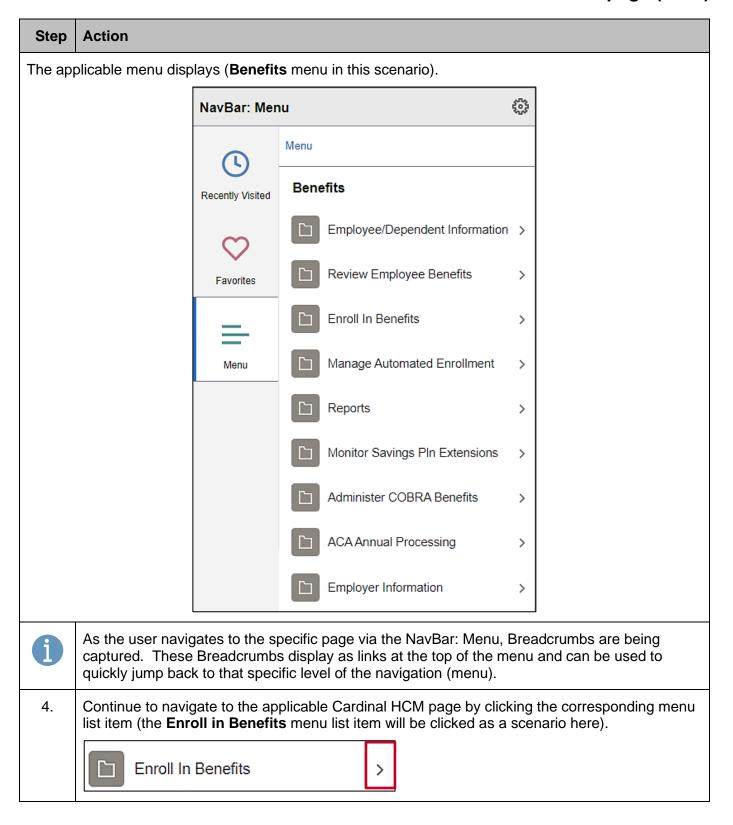
### NAV205\_Overview of the Cardinal Homepage (HCM)



Rev 3/1/2025 Page 9 of 14



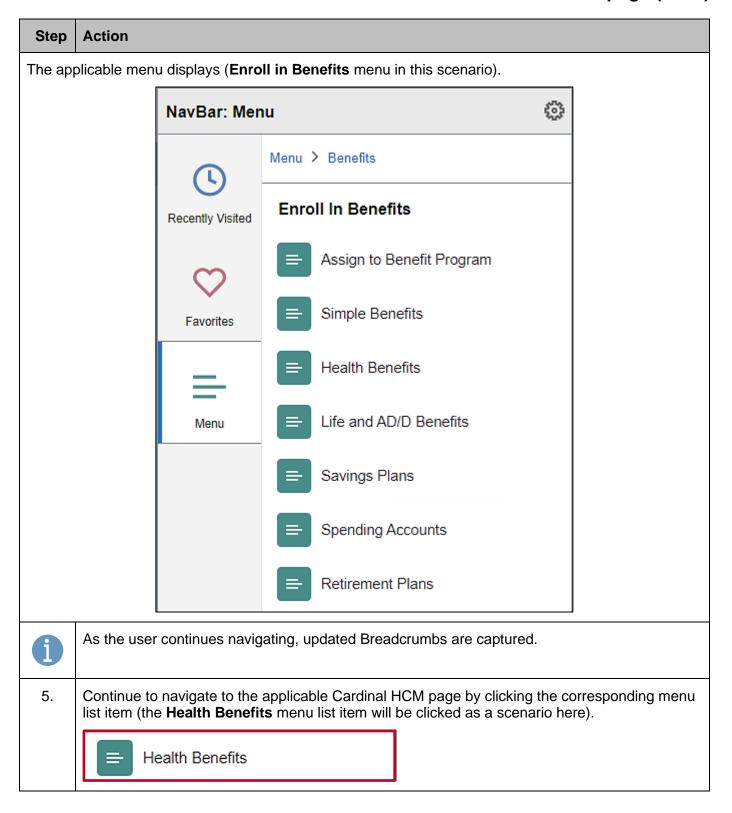
### NAV205\_Overview of the Cardinal Homepage (HCM)



Rev 3/1/2025 Page 10 of 14



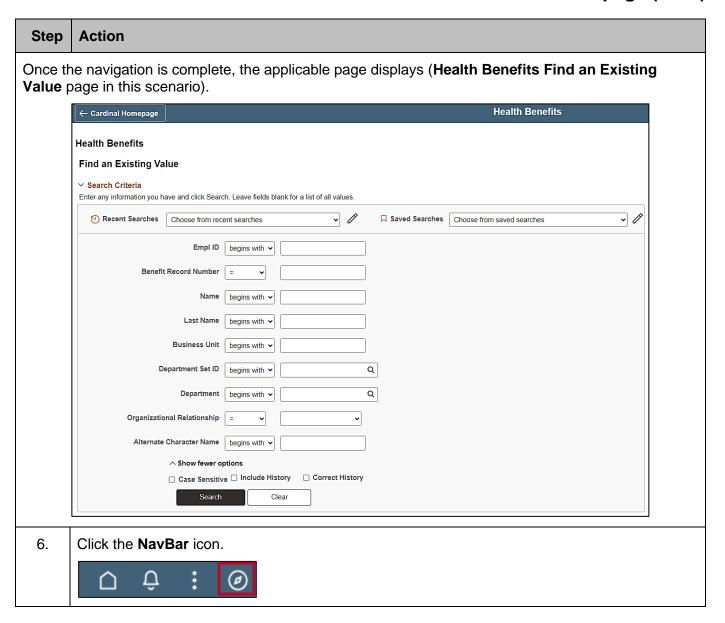
### NAV205\_Overview of the Cardinal Homepage (HCM)



Rev 3/1/2025 Page 11 of 14



### NAV205\_Overview of the Cardinal Homepage (HCM)

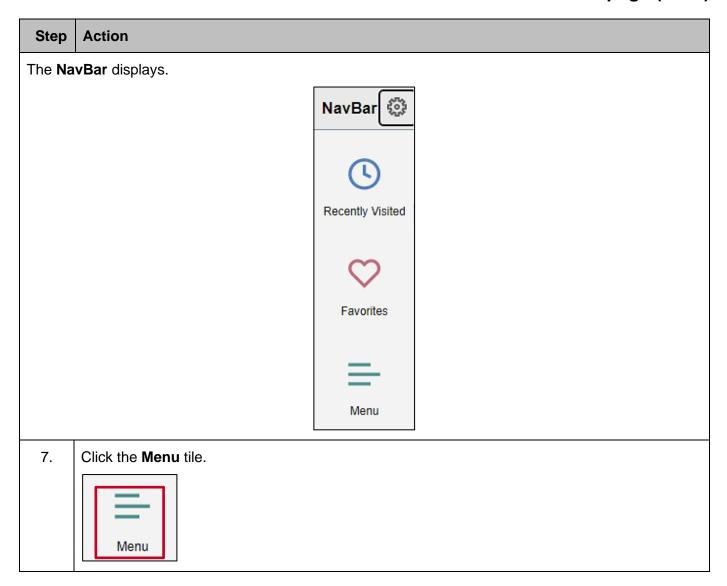


Rev 3/1/2025 Page 12 of 14



# Cardinal Cardinal HCM Navigation Job Aid

NAV205\_Overview of the Cardinal Homepage (HCM)



Rev 3/1/2025 Page 13 of 14



### NAV205\_Overview of the Cardinal Homepage (HCM)

### 

Simple Benefits

Health Benefits

Savings Plans

Spending Accounts

Retirement Plans

Life and AD/D Benefits

Favorites

Menu



The **NavBar: Menu** picks up where the user left off in the navigation. The Breadcrumbs remain and will stay in place until the user navigates to a new Cardinal HCM page.

The **Personalize NavBar** icon (Gear) can be used to personalize the NavBar. Additional NavBar tiles (specific Cardinal HCM pages) can be added as a tile here within the NavBar. By default, only the **Recently Visited**, **Favorites**, and **Menu** tiles display in the NavBar. If the user has Timesheet access, the **Time** and/or **Team Time** tiles will also display by default.

Rev 3/1/2025 Page 14 of 14