

PA_Creating a New Rate Set - Non-Structure Billing (VDOT)

Creating a New Rate Set Rate - Non-Structure Billing Overview

Rate Sets define the customer participation amount and the **Transaction Identifier** (i.e., appropriation code) to be charged in a transaction.

If you are creating a Rate Set for a new appropriation code, you must perform all of the steps detailed below. If you are adding a Rate Set for an existing appropriation code, you only need to create the Rate Set.

For structure billings (i.e., assets) the user must also ensure that the structure is defined correctly in Cardinal on the **Target** tab of the **Rate Set** pages. For more details on structure billing, refer to the Job Aid titled **501 PA Create a New Rate Set – Structure Based Billing**, located on the Cardinal website in **Job Aids** under **Learning**.

Table of Contents

Create a Source Type	. 2
Add the Source Type to a Source Group	
Create a Transaction Identifier	
Create a Rate Set	. 6
Create the Accounting Rules	10

Rev 11/19/2024 Page **1** of **13**



PA_Creating a New Rate Set - Non-Structure Billing (VDOT)

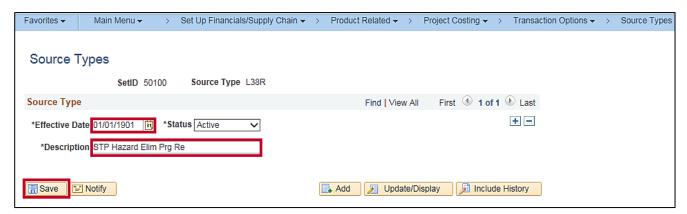
Create a Source Type

Access the Source Types page using the following path:

Main Menu > Set Up Financials/Supply Chain > Product Related > Project Costing > Transaction Options > Source Types



- 2. Click the Add a New Value tab.
- 3. SetID: 50100
- 4. **Source Type**: Enter the value for the new appropriation code.
- Click the Add button.



- 6. The **Source Types** page displays.
- 7. Effective Date: 01/01/1901
- 8. **Description**: Enter a description of the new **Source Type**.
- 9. Status: Active
- 10. Click the Save button.

Rev 11/19/2024 Page 2 of 13

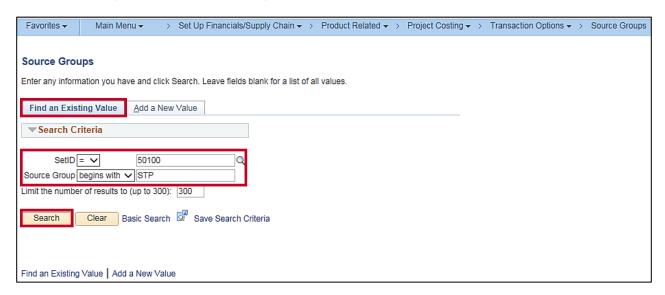


PA_Creating a New Rate Set - Non-Structure Billing (VDOT)

Add the Source Type to a Source Group

Access the Source Groups page using the following path:

Main Menu > Set Up Financials/Supply Chain > Product Related > Project Costing > Transaction Options > Source Groups

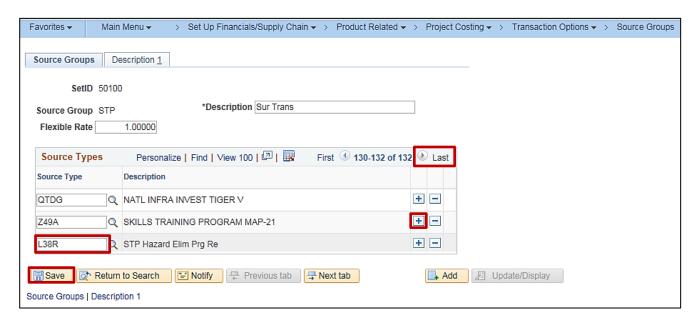


- 2. Click the **Find an Existing Value** tab.
- 3. **SetID**: **50100**
- 4. **Source Group**: Enter the **Source Group** your **Source Type** will be added to.
- 5. Click the **Search** button.

Rev 11/19/2024 Page **3** of **13**



PA_Creating a New Rate Set - Non-Structure Billing (VDOT)



- 6. Click the **Last** link to access to end of the list. In this example there are 121 rows prior to adding a new row. Click the (+) icon to add a new row.
- 7. On the new row, add the new **Source Type**.
- 8. Click the **Save** button.

Rev 11/19/2024 Page **4** of **13**

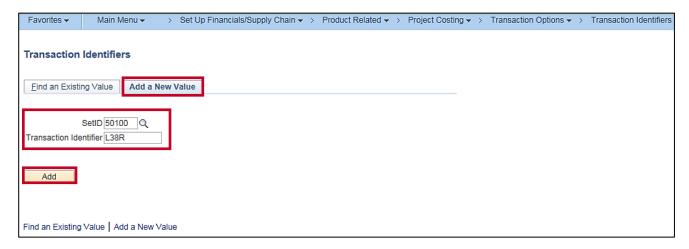


PA_Creating a New Rate Set - Non-Structure Billing (VDOT)

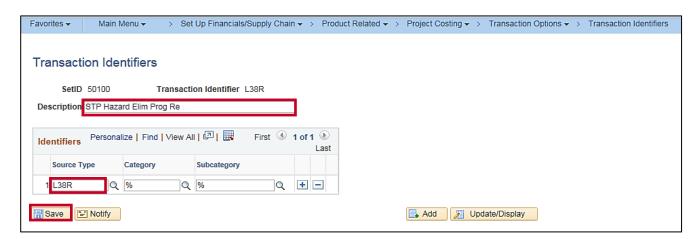
Create a Transaction Identifier

1. Access the **Transaction Identifier** page using the following path:

Main Menu > Set Up Financials/Supply Chain > Product Related > Project Costing > Transaction Options > Transaction Identifiers



- 2. Click the Add a New Value tab.
- 3. SetID: 50100
- 4. **Transaction Identifier**: Enter the value for the new appropriation code.
- 5. Click the **Add** button.



- 6. The **Transaction Identifiers** page displays.
- 7. **Description**: Enter the appropriation code description.
- 8. **Source Type**: Enter the new **Source Type** created above.
- 9. Click the Save button.

Rev 11/19/2024 Page **5** of **13**

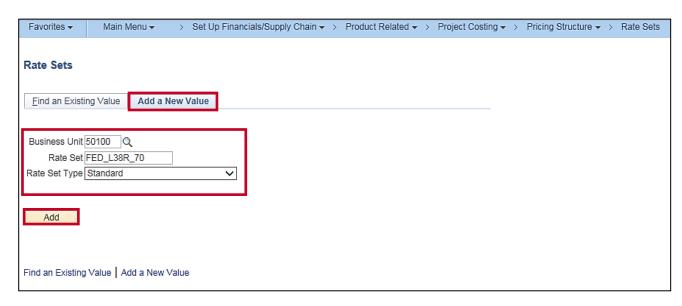


PA_Creating a New Rate Set - Non-Structure Billing (VDOT)

Create a Rate Set

1. Access the **Rate Sets** page using the following path:

Main Menu > Set Up Financials/Supply Chain > Product Related > Project Costing > Pricing Structure > Rate Sets

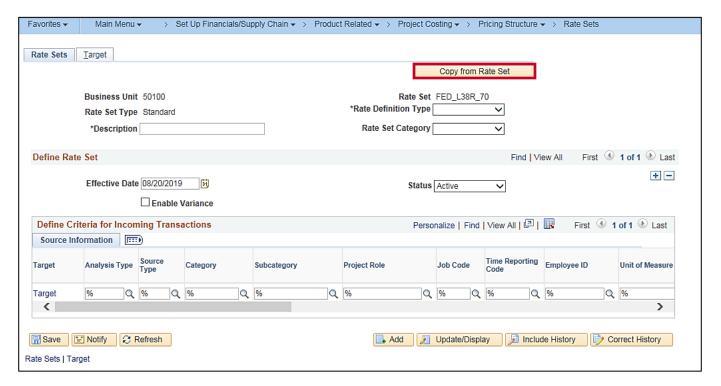


- 2. Click the Add a New Value tab.
- 3. Business Unit: 50100 for VDOT
- 4. **Rate Set**: Enter the **Rate Set** name. The **Rate Set** naming convention is: FED_**SOURCE TYPE**_PARTICIPATION RATE
- 5. Rate Set Type: Standard
- 6. Click the **Add** button.

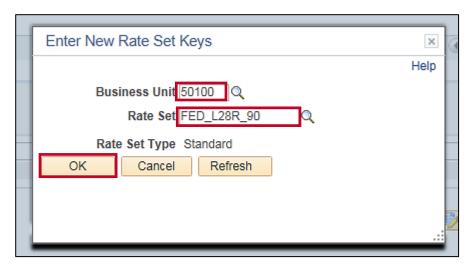
Rev 11/19/2024 Page **6** of **13**



PA_Creating a New Rate Set - Non-Structure Billing (VDOT)



- 7. The Rate Sets page, Rate Sets tab displays.
- 8. Click the Copy from Rate Set button. The Enter New Rate Set Key pop-up window displays.



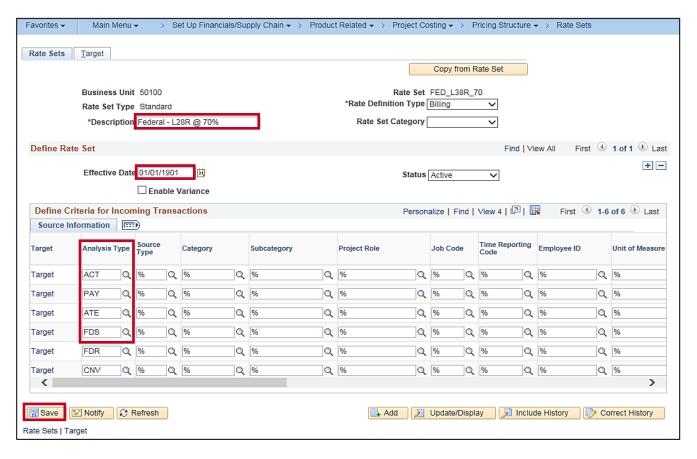
- 9. Business Unit: 50100
- Rate Set: Enter the value of an existing Rate Set that you would like to use as a template for your new Rate Set.

11. Click the **OK** button.

Rev 11/19/2024 Page **7** of **13**



PA_Creating a New Rate Set - Non-Structure Billing (VDOT)



- 12. Update the **Description** to reflect the name of the new **Rate Set**.
- 13. Effective Date: 01/01/1901
- 14. In the Define Criteria for Incoming Transactions section you can view all of the Analysis Types that will be collected for use in the pricing process. Use the navigation arrows to scroll through and view all the Analysis Types, or Click the View All hyperlink.

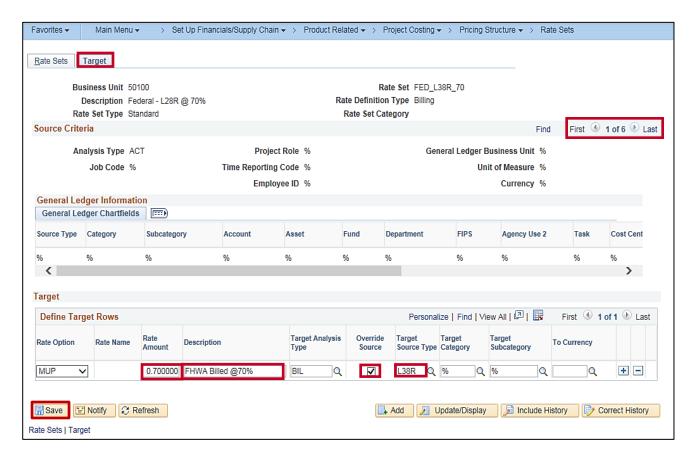
Analysis Types includes:

- ACT (Actual Cost)
- PAY (Time and Labor Actual)
- ATE (Account Type-Expense)
- FDS (State Distribution)
- FDR (Fund Distribution Reversals)
- CNV (Converted Expenditures)
- 15. Click the Save button.
- 16. Click the **Target** tab.

Rev 11/19/2024 Page 8 of 13



PA_Creating a New Rate Set - Non-Structure Billing (VDOT)



- 17. Click the Target tab.
- 18. For each Analysis Type where the Target Analysis Type equals BIL (Billable Amount), update the following fields to match the Rate Set:
 - a. Rate Amount: Participation rate in decimal form (.70).
 - b. **Target Source Type**: Appropriation code
- 19. Description: FHWA Billed @ [Participation Rate] (e.g., FHWA Billed @70%)
- 20. Override Source: Selected
- 21. From the **Source Criteria** section use the navigation arrows to scroll through each **Analysis Type**, and repeat the steps above for each **for** each **Analysis Type**.
- 22. Click the **Save** button.

Rev 11/19/2024 Page **9** of **13**



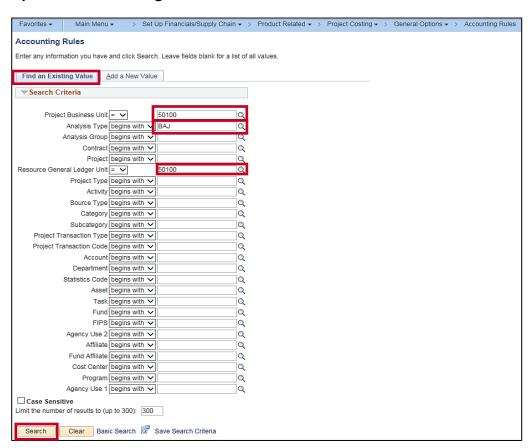
PA_Creating a New Rate Set - Non-Structure Billing (VDOT)

Create the Accounting Rules

From the **Accounting Rules** page you will copy an existing **Accounting Rule** to use as the template for your new Accounting Rule. You will repeat the create **Accounting Rule** process three times in order to create an **Accounting Rule** for the **BAJ** (Billing Adjustment), **BIL** (Billable Amount), and **BLD** (Billed Amount) **Analysis Types**.

1. Access the **Accounting Rules** page using the following path:

Main Menu > Set Up Financials/Supply Chain > Product Related > Project Costing > General Options > Accounting Rules



- Click the Find an Existing Value tab.
- 3. Project Business Unit: 50100
- 4. Analysis Type: BAJ

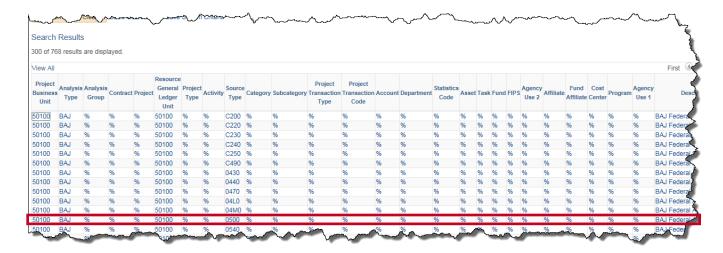
When creating **Accounting Rules**, you will always enter **BAJ**, **BIL**, or **BLD** in this field. One rule for each of these **Analysis Types** will need to be created.

- 5. Resource General Ledger Unit: 50100
- 6. Click the **Search** button. Search results display below the **Search Criteria**.

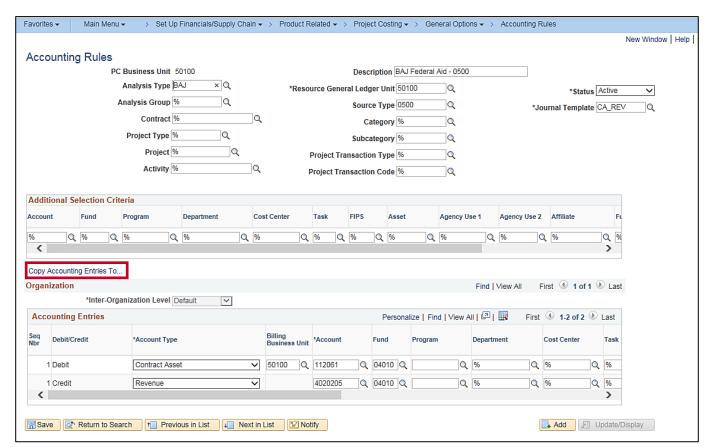
Rev 11/19/2024 Page **10** of **13**



PA_Creating a New Rate Set - Non-Structure Billing (VDOT)



7. Select a value from the search results, where the **Source Type** is a regular appropriation code. If you are creating a **Rate Set** for an American Recovery and Reinvestment Act (ARRA) appropriation code, select the **Accounting Rule** where the **Source Type** is an ARRA appropriation code (i.e., begins with the letter **C**). The **Accounting Rules** page displays.



8. Click the **Copy Accounting Entries To...** hyperlink.

Rev 11/19/2024 Page 11 of 13



PA_Creating a New Rate Set - Non-Structure Billing (VDOT)

Favorites ▼	Main Menu ▼	> Set Up Financ	ials/Supply Chain ▼ >	Product Related ▼ >	Project Costing ▼ >	General Options ▼ >	Accounting Rules
As Incurred	Acctg Distributio	n					
<u>F</u> ind an Existi	ing Value Add a Ne	ew Value					
Ana	siness Unit 50100 Q						
Anal	ysis Group % Q						
	Contract %		Q				
Pasourca G	Project % L Bus Unit 50100 Q	Q					
	roject Type %						
	Activity %	<u> </u>					
Sc	ource Type L38R Q						
	Category %						
Sı	ubcategory %						
Project Transa	ction Type %						
Project Transa	ction Code %	L .					
	Account %	Q					
	epartment %	Q					
Stati	stics Code %						
	Asset %	Q					
		2					
	Fund %						
	FIPS %						
Age	ency Use 2 %	Q					
_	Affiliate %	-					
1	nd Affiliate %	Q					
	cost Center %	Q					
	Program %	Q					
Age	ency Use 1 %	Q					
Add							
Find an Existing	Value Add a New V	alue					

- 9. The **Accounting Rules As Incurred Acctg Distribution** page displays.
- 10. Click the Add a New Value tab.
- 11. PC Business Unit: 50100
- 12. Analysis Type: BAJ

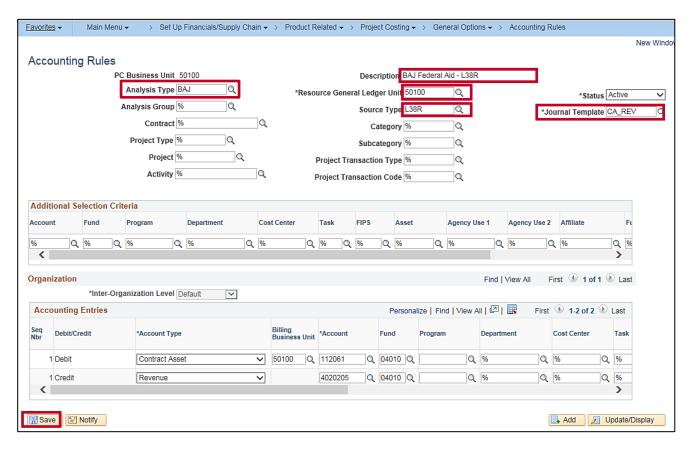
When creating accounting rules, you will always enter **BAJ**, **BIL**, or **BLD** in this field. One rule for each of these **Analysis Types** will need to be created.

- 13. Resource GL Bus Unit: 50100
- 14. **Source Type**: Enter the new **Source Type**.
- 15. Click the Add button.

Rev 11/19/2024 Page **12** of **13**



PA_Creating a New Rate Set - Non-Structure Billing (VDOT)



- A new Accounting Rules page displays. The Analysis Type field defaults from the Accounting Rule you copied.
- 17. **Description**: Use the following naming conventions:
 - a. Non ARRA: **Analysis Type** Federal Aid **Source Type**
 - b. ARRA: **Analysis Type** Federal Stimulus **Source Type**
- 18. Resource General Ledger Unit: 50100
- 19. Source Type: the new Source Type
- 20. Journal Template: CA_REV
- 21. Click the Save button.
- 22. Repeat these steps for the BIL and BLD Analysis Types for this Source Type.

Rev 11/19/2024 Page **13** of **13**